





# Digital Health Support for Rehabilitation after Lower Limb Orthopedic and Trauma Surgery in Older Patients: A Systematic Review and Meta-Analysis

Ivanova S<sup>1</sup>, Benbrih A<sup>2</sup>, Müller M<sup>3</sup>, Kabir K<sup>4</sup>, Bini A. S<sup>5</sup>, Baur H<sup>6</sup>, Wilhelm M<sup>7</sup>, Bastian JD<sup>1</sup>

1 Department of Orthopedic Surgery and Traumatology, Inselspital, Bern University Hospital, 3010 Bern, Switzerland
2 University of Bern, 3012 Bern, Switzerland
3 Department of Emergency Medicine, Inselspital, Bern University Hospital, University of Bern, Switzerland
4 Department of Orthopedic Surgery and Traumatology, Helios University Hospital Wuppertal, 42283 Wuppertal, Germany
5 Department of Orthopedic Surgery, University of California San Francisco, CA 94158, San Francisco, USA
6 Department of Health Professions, Bern University of Applied Sciences, Division of Physiotherapy in Bern, 3012 Bern, Switzerland
7 Department for Rehabilitation and Sports Medicine, Inselspital, Bern University Hospital, 3010 Bern, Switzerland

# Background

Physical rehabilitation following orthopedic and trauma surgery is a critical part of treatment aimed at improving functional outcomes and promoting the return of patients to their daily activities. Demographic changes associated with a growing and ageing population pose new social and economic challenges to the healthcare system. It is crucial to explore innovative approaches that focus on the needs of patients to support the rehabilitation phase, while keeping pace with advancing digitalisation.

## Purpose

This review aims to assess the currently available evidence on the use of digital health interventions to guide rehabilitation of older patients following lower limb orthopedic surgery compared to conventional rehabilitation, and to evaluate their impact on different outcomes.

### Methods

A systematic review and meta-analysis of articles from PubMed, EMBASE and Cochrane Library databases from 2000 to 2023 were conducted according to the PRISMA guidelines to compare different modalities of digital health support with traditional physiotherapy after orthopedic and trauma surgery of the lower limbs in patients with a mean age of ≥65 years. Outcome measures focused on physical, mobility-related and psychosocial outcomes, intervention satisfaction, safety and medical costs.

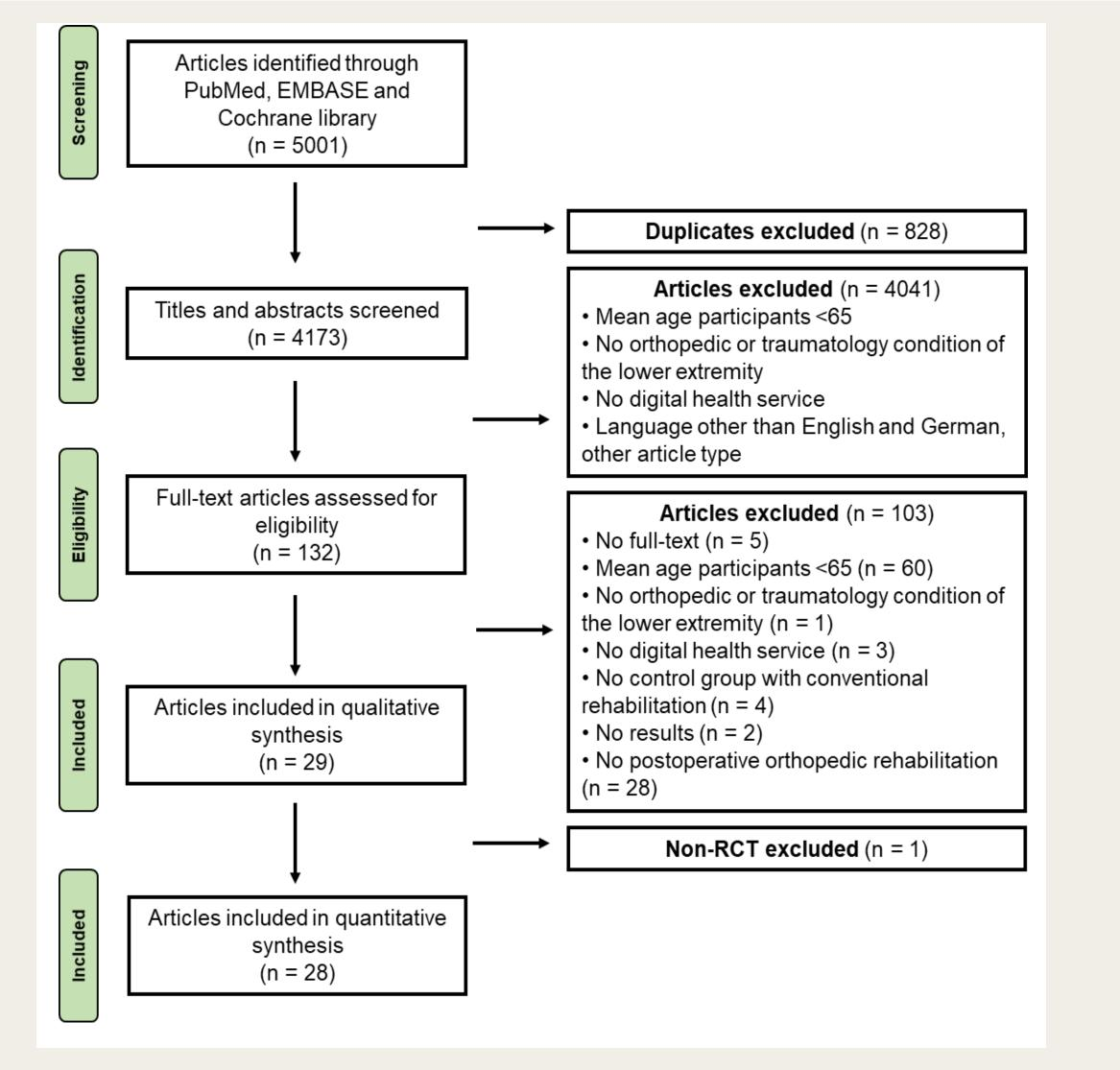
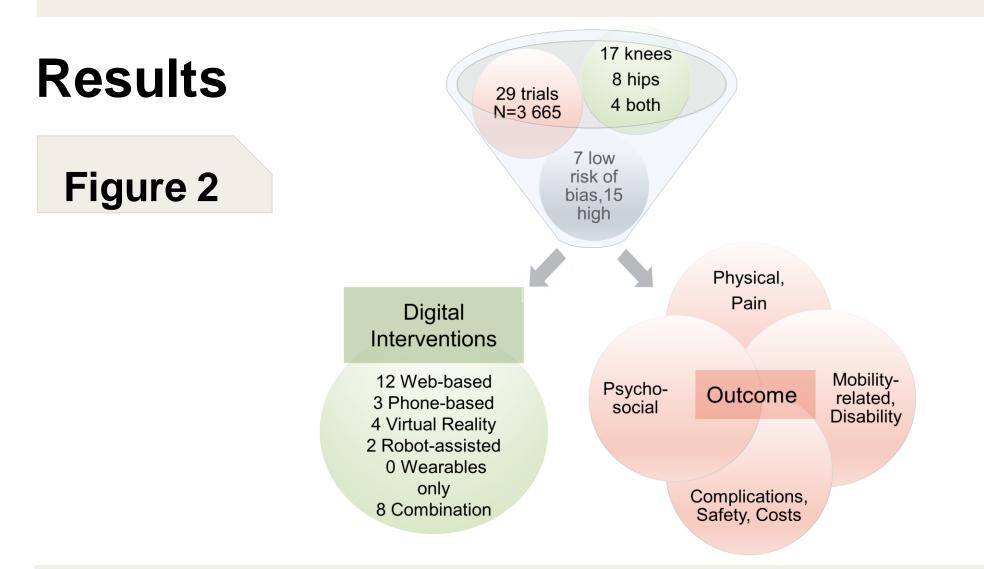
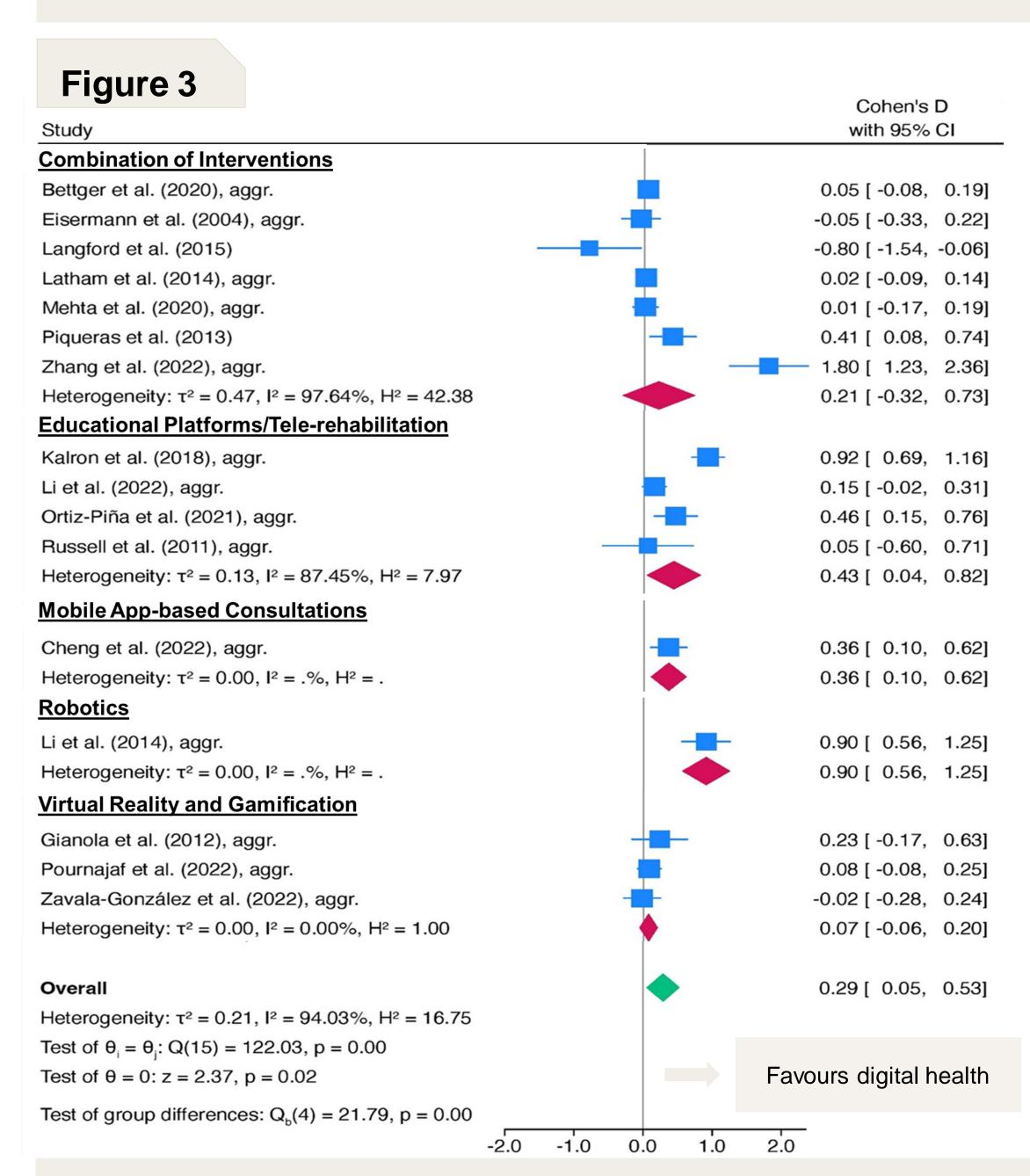


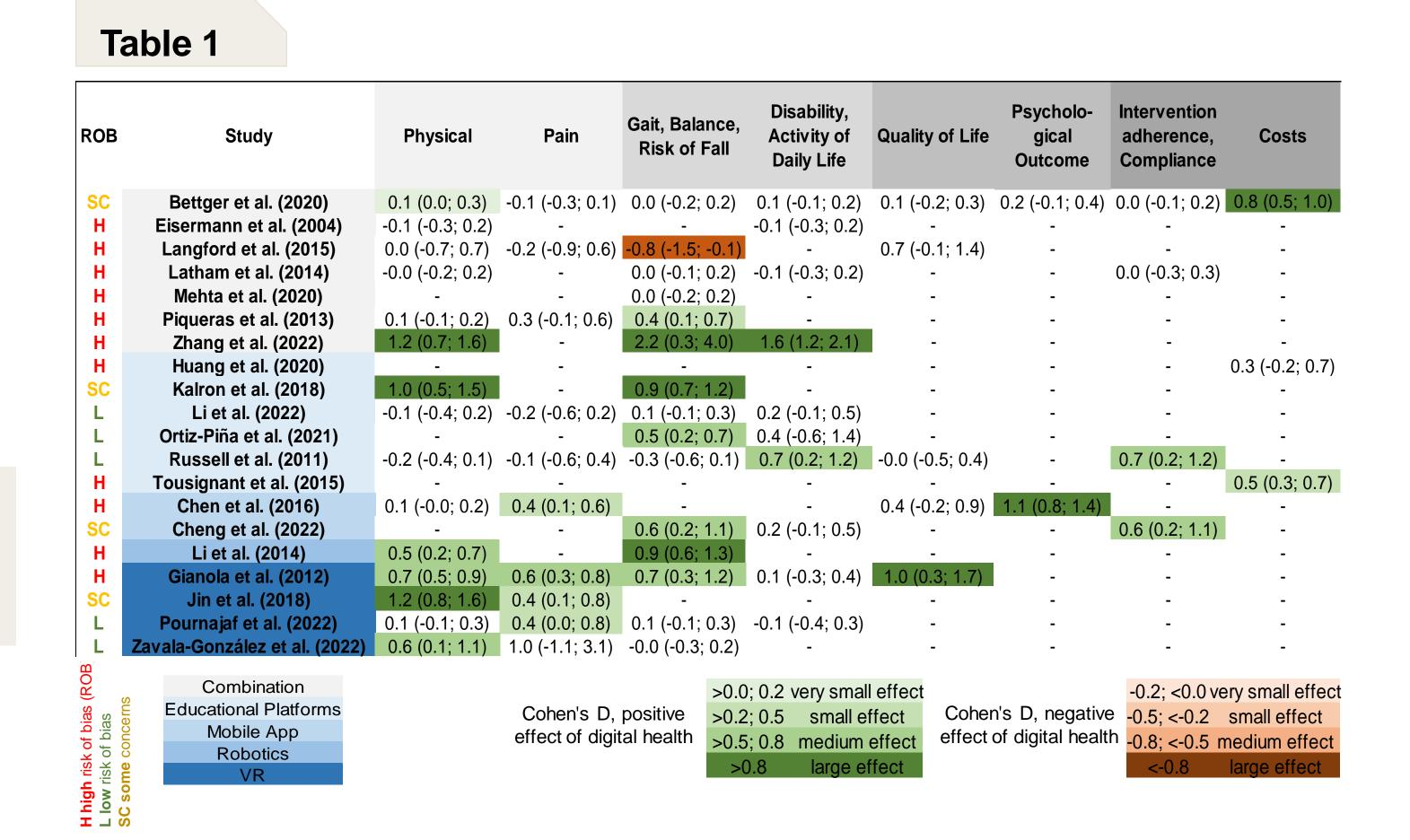
Figure 1: PRISMA flowchart showing the search process.



**Figure 2:** Twenty-nine trials evaluated different digital health interventions and outcome measures compared to traditional physiotherapy.



**Figure 3:** Forest plot for **mobility-related outcomes** (gait, balance, fall risk and disability) across digital health interventions. Multiple outcomes in one domain were standardised (standardised mean difference) and pooled across the study (aggr).



**Table 1:** Summary of outcome measures. The sign of Cohen's D has been adjusted so that positive values indicate a positive effect of the digital intervention over standard therapy, suggesting superiority of digital health support.

## Conclusion

Digital health interventions for post-operative care and remote monitoring of rehabilitation following orthopedic and trauma surgery of the lower extremity have been widely evaluated in many randomised controlled trials over the past decade.

Despite the heterogeneity and poor methodological quality of the included studies, the results of this systematic review suggest that **digital health** interventions in older people may improve **physical** outcomes (with educational platforms and telerehabilitation (TR), robotic support (RS) and virtual reality (VR)), **mobility** outcomes (with TR, app-based (AB), RS and VR interventions), **quality of life** (with VR), **psychological** outcomes (with AB interventions), **adherence to interventions** (with TR and AB) and reduce postoperative rehabilitation **costs** (with TR and a combination of interventions).